
Class of 2017 Career Outcomes

For the Class of 2017, data was collected on 2,274 out of 3,300 undergraduate and graduate degree recipients for an overall knowledge rate of



69%

90%

of all degree recipients are

Employed and/or
Pursuing Further
Education

Top Employers

Amazon

Booz Allen Hamilton

CareFirst BlueCross BlueShield

Centers for Medicare & Medicaid Services

Cisco

Erickson Living

Exelon Corporation

General Dynamics

General Electric

Johns Hopkins Hospital

Johns Hopkins University Applied Physics Laboratory

Kennedy Krieger Institute

Leidos

Maryland Public Schools

MITRE Corporation

Morgan Stanley

National Institute of Standards & Technology

National Institutes of Health

National Security Agency

Northrop Grumman Corporation

Peace Corps

ScribeAmerica

Social Security Administration

Stanley Black & Decker

Where do they go?

T. Rowe Price

Textron Systems

U.S. Department of Defense

U.S. Dept. of Health and Human Services

U.S. Armed Forces

University System of Maryland Institutions

Degree recipients reported working in:



35 states

18 countries

including the United States



UMBC Impacts the Region

77%

Maryland

of those employed obtained jobs in

Sample of Graduate & Professional Schools

In addition to University System of Maryland institutions, UMBC graduates will be attending:

Boston University
Brown University
Carnegie Mellon University
Columbia University
Cornell University
Duke University
Emory University
Georgetown University

George Washington University Georgia Institute of Technology

Harvard University

Johns Hopkins University

Massachusetts Institute of Technology

New York University

Northeastern University

Ohio State University

Pennsylvania State University

University of California, Berkeley

University of Michigan

University of North Carolina

University of Notre Dame

University of Notre Dame

University of Pennsylvania University of Virginia

Vanderbilt University

Yale University

Degrees Being Pursued After UMBC

2% 2nd Bachelor's

3% Joint MD & PhD

3% Certificate Program

% Professional Degree

(30% Medicine, 25% Pharmacy, 23% Law, 14% Dental, 5% PT)

25% Doctoral

50% Master's

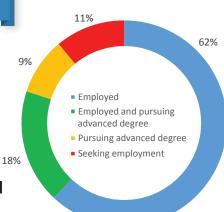
Immediate Post Graduation Plans



88%

of undergraduate degree recipients reported

Employment 18
Grad/Professional School or Both



Of Those Employed



are in positions directly related to their career goals



previously interned or worked for that organization while at UMBC

86%

of undergraduates engaged in

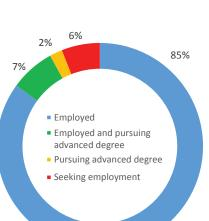
INTERNSHIPS | CO-OP | RESEARCH | SERVICE-LEARNING
STUDENT TEACHING | FIELD EXPERIENCE
STUDY ABROAD | STUDENT LEADERSHIP POSITIONS

Graduate

94%

of graduate degree recipients reported

Employment
Further Advanced Studies
or Both



Of Those Employed



are in positions directly related to their career goals



previously interned or worked for that organization while at UMBC

UMBC prepared me for my future by:

Providing me with the knowledge and skills that will allow me to make a difference in the community and in the lives of my future students.

Showing me how to really push myself and discover new abilities, and passions that I never knew I had.

Allowing me to experience such a diverse environment that taught me so much about the real world and the beauty of diversity.

Pushing me to explore the world through internships and research. I was in an environment that promoted out-of-the-box thinking, collaboration, and teamwork.

Providing passionate and knowledgeable faculty to create an engaging learning environment where I sharpened my leadership and communication skills.

Surrounding me with students and faculty who are serious about learning and bettering themselves.

Cultivate a deep sense of intellectual curiosity that I intend to carry with me for the rest of my life.

Providing me with school pride which motivated me to network and engage in leadership positions that connected me to individuals who have contributed significantly to my undergraduate success and inspired my future care goals.